

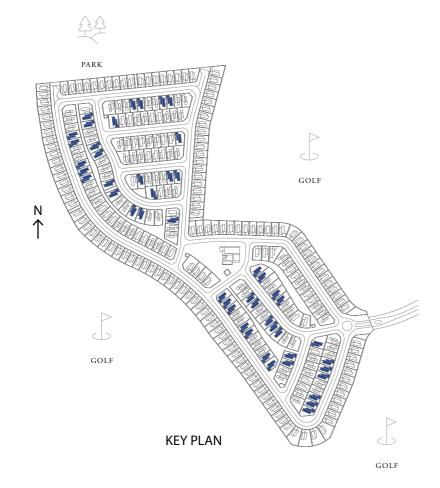
ASTRA & NOVA FLOOR PLANS

EMAAR



ASTRA **3 BEDROOM - A**

SUITE AREA	2,308.00 SQ.FT.	214.42 SQ.M.
GARAGE AREA	500.63 SQ.FT.	46.51 SQ.M.
BALCONY AREA	181.05 SQ.FT.	16.82 SQ.M.
TOTAL AREA	2,989.67 SQ.FT.	277.75 SQ.M.

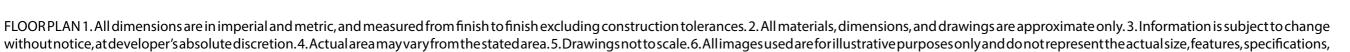


fittings, and furnishings. 7. The developer reserves the right to make revisions / alterations, at it's absolute discretion, without any liability whatsoever.





GROUND FLOOR FIRST FLOOR

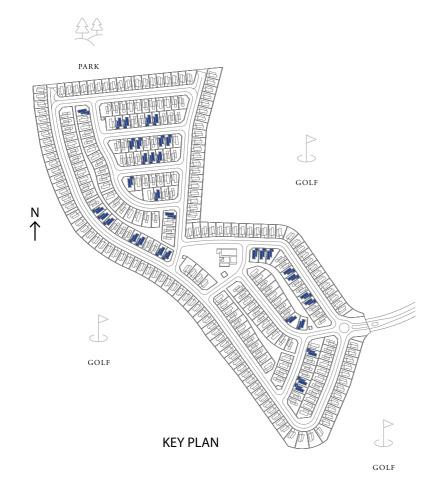






ASTRA **3 BEDROOM - B**

SUITE AREA	2,308.00 SQ.FT.	214.42 SQ.M.
GARAGE AREA	500.63 SQ.FT.	46.51 SQ.M.
BALCONY AREA	181.05 SQ.FT.	16.82 SQ.M.
TOTAL AREA	2,989.67 SQ.FT.	277.75 SQ.M.

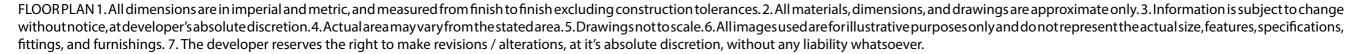






GROUND FLOOR

FIRST FLOOR







ASTRA 4 BEDROOM - A

SUITE AREA	2,431.78 SQ.FT.	225.92 SQ.M.
GARAGE AREA	487.28 SQ.FT.	45.27 SQ.M.
BALCONY AREA	188.15 SQ.FT.	17.48 SQ.M.
TOTAL AREA	3,107.22 SQ.FT.	288.67 SQ.M.

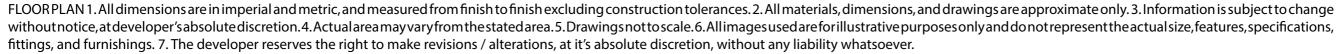






GROUND FLOOR

FIRST FLOOR

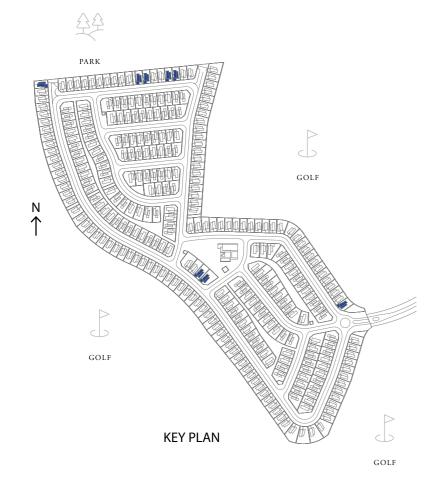






ASTRA 4 BEDROOM - B

SUITE AREA	2,431.78 SQ.FT.	225.92 SQ.M.
GARAGE AREA	487.28 SQ.FT.	45.27 SQ.M.
BALCONY AREA	188.15 SQ.FT.	17.48 SQ.M.
TOTAL AREA	3,107.22 SQ.FT.	288.67 SQ.M.

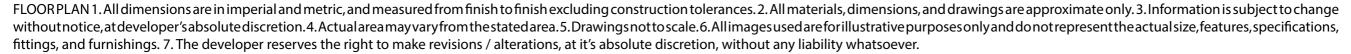






GROUND FLOOR

FIRST FLOOR

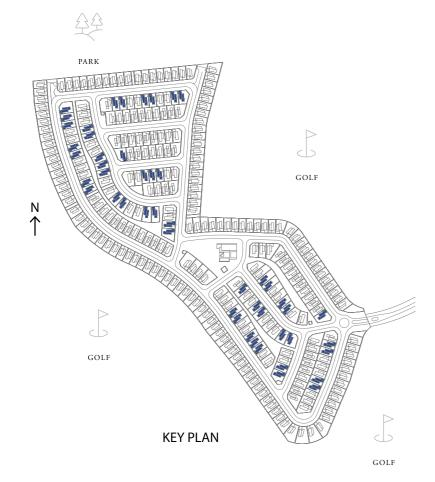






NOVA 3 BEDROOM - A

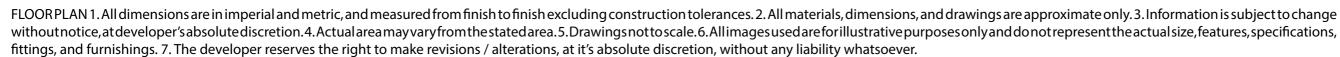
SUITE AREA	2,355.25 SQ.FT.	218.81 SQ.M.
GARAGE AREA	500.63 SQ.FT.	46.51 SQ.M.
BALCONY AREA	174.38 SQ.FT.	16.20 SQ.M.
TOTAL AREA	3,030.25 SQ.FT.	281.52 SQ.M.







FIRST FLOOR



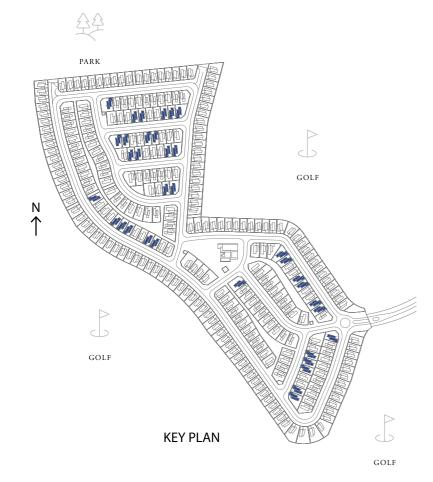




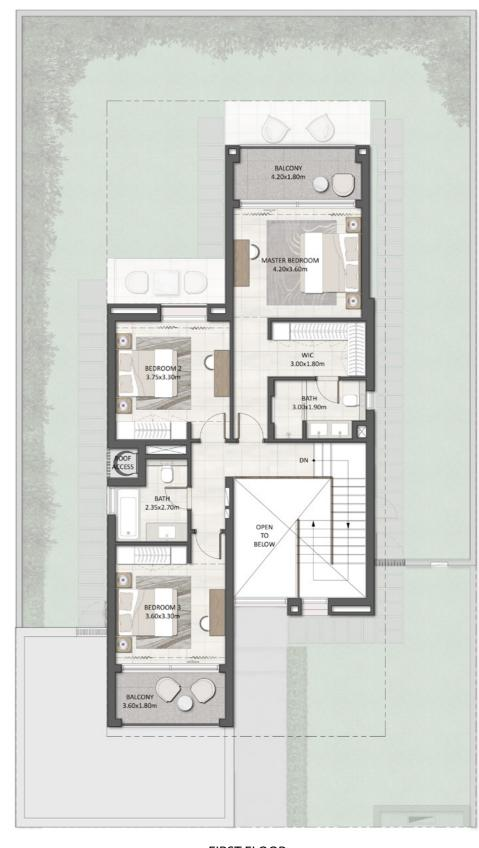
NOVA

3 BEDROOM - B

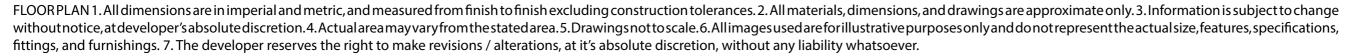
SUITE AREA	2,355.25 SQ.FT.	218.81 SQ.M.
GARAGE AREA	500.63 SQ.FT.	46.51 SQ.M.
BALCONY AREA	174.38 SQ.FT.	16.20 SQ.M.
TOTAL AREA	3,030.25 SQ.FT.	281.52 SQ.M.







FIRST FLOOR



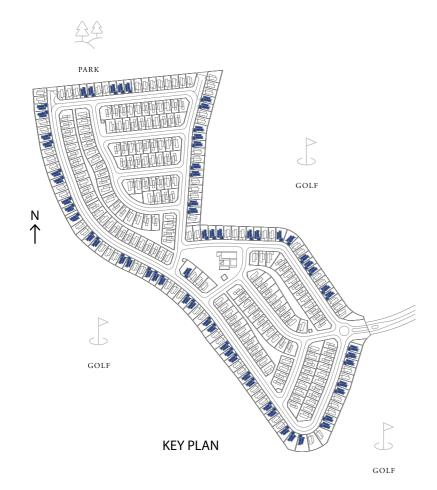




NOVA

4 BEDROOM - A

SUITE ARE	A 2,502.	18 SQ.FT.	232.46 SQ.M.
GARAGE AF	REA 487.2	8 SQ.FT.	45.27 SQ.M.
BALCONY AI	REA 169.8	5 SQ.FT.	15.78 SQ.M.
TOTAL ARE	EA 3,159.3	31 SQ.FT.	293.51 SQ.M.

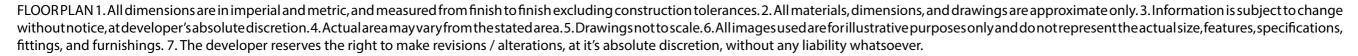






GROUND FLOOR

FIRST FLOOR



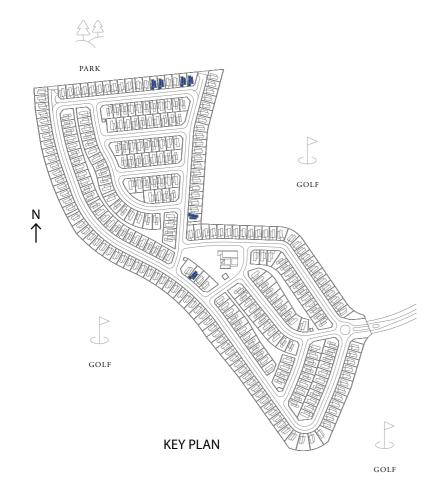




NOVA

4 BEDROOM - B

SUITE ARE	A 2,502.	18 SQ.FT.	232.46 SQ.M.
GARAGE AF	REA 487.2	8 SQ.FT.	45.27 SQ.M.
BALCONY AI	REA 169.8	5 SQ.FT.	15.78 SQ.M.
TOTAL ARE	EA 3,159.3	31 SQ.FT.	293.51 SQ.M.





GROUND FLOOR

FLOOR PLAN 1. All dimensions are in imperial and metric, and measured from finish to finish excluding construction tolerances. 2. All materials, dimensions, and drawings are approximate only. 3. Information is subject to change



FIRST FLOOR



